





Air Cooled Packaged Unit Technical Data

OPA 296 Eco Ultra

Cooling Capacity 17.6~33.6 kW

Heating Capacity 14.0~28.9 kW

Contents



OPA 296 ECO ULTRA	3
General	3
Applications	4
Air Flow Selection	4
Features	4
Refrigerant R410A	4
Efficiency	4
Performance	4
Quiet	4
Insulation	5
Durable	5
Lower Installation Cost	5
Lower Maintenance	5
Soft Starting	5
Control Options	5
Extended Capability	5
Self Diagnostics	5
Safety Features	6
Refrigeration System	6
Wiring	6
Economiser Option	6
Configurations	6
Optional Equipment	6

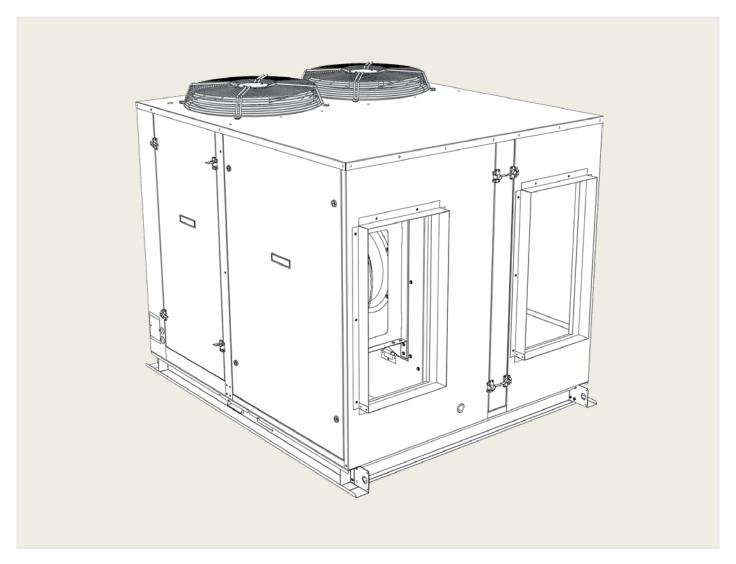
PERFORMANCE DATA	7
Cooling Capacity (kW)	7
Indoor Air Flow Correction Factors @ nominal conditions	7
Heating Capacity (kW)	7
Air Handling	8
Sound Levels	9
Sound Power Levels (SWL) - Radiated	9
Sound Pressure Levels (SPL)	9
Sound Power Levels (SWL) - Supply Air Outlet	9

DIMENSIONS (mm)	10
SPECIFICATIONS	12

OPA 296 Eco Ultra



These Eco Ultra Packaged rooftop HVAC units provide the ultimate flexibility and performance demanded in open plan commercial environments. Key benefits are energy efficiency, noise isolation from occupied areas, ease of fresh air integration, and the reliability and durability inherent in a factory assembled packaged system. The OPA 296 efficiently delivers controlled indoor environments from -15°C to +52°C ambient conditions.



OPA 296 Eco Ultra



Applications

Specifically developed for commercial premises i.e. banks, offices, motels/ hotels, restaurants and retail outlets.

Suitable for applications using full or high proportions of fresh air (nb pre-heating on heating cycle may be required). Also suitable for VAV, close control and supply air temperature control.

AIR FLOW SELECTION

If air returning to the indoor coil is regularly expected to be above 50% relative humidity then the coil face velocity should not exceed 2.5m/s (refer air flow graph page 8)

Consideration must be given to selecting an airflow and coil face velocity that avoids water carry - over problems i.e. in high humidity (tropical/subtropical) conditions or when heavily moisture laden fresh air is introduced. Applications using complete or high proportion of fresh air should be discussed with a Temperzone sales engineer to establish the correct selection of unit

FEATURES

Refrigerant R410A

R410A used which has zero ozone depletion potential

Efficiency

Incorporates high efficiency inverter scroll compressor and high efficiency EC plug type indoor air fan

Economy

An economiser option is available to lower operating costs during the cooling cycle. Each unit has an inverter compressor which uses less energy than alternative types of compressor during normal operation.

Efficient

Each unit incorporates an inverter scroll compressor which is very efficient at part load. Part load efficiency can be even further enhanced by indoor fan part load operation at low loads (75% airflow equates to 55% power use). Each plug fan incorporates a high efficiency electronically commutated (EC) motor (up to 90% efficiency; significantly better than belt drive centrifugal fans). Heat exchange coils incorporate inner grooved (rifled) tube for better heat transfer.

Performance

The inverter technology can provide close comfort control of the room temperature. Additional capacity above the nominal figure is available if necessary.

The OPA also uses a backward curved plug fan for fine tuning of the indoor air to match higher static pressure supply air requirements. These EC motor fans have a fully integrated speed control that enables soft starting. Fan speed can be stepped to your own requirements or continuously variable using a 0–10V DC control signal. Electronic expansion valves (EEV) assist in optimising refrigerant flow. The system includes a digital temperature sensing head pressure control (via pressure transducers) which enables the system to compensate for outdoor ambient temperatures below 20°C on cooling cycle, and above 15°C on heating cycle.

Having no belts, EC plug fans are ideal for restaurant type applications as they don't introduce wear particals into the air flow as belt drive fans can.

OPA 296 Eco Ultra



FEATURES (CONT'D)

Quiet

Each EC plug fan can vary from zero to full speed. This allows slow ramp up with no sudden noise change. The motor can be controlled to have the best air flow for the ducting and requirements as well as used for de-humidifying the space. A large supply air spigot reduces exit velocities and therefore less noise is transferred into the ductwork. Generous use of insulation also ensures a quiet unit.

Insulation

Closed cell foam insulation has been used in the indoor air section to ensure no particles are introduced into the air stream. The insulation is foil faced and meets fire test standards AS 1530.3 (1989) and BS 476 parts 6 & 7.

Durable

The cabinet is constructed from high grade galvanised steel - polyester powder coated (colour Grey) for all weather protection. External fasteners are marine grade steel. The units include a polyester powder coated drain tray. Heat exchange coils comprise aluminium corrugated plate fins on mechanically expanded rifled copper tube. Both the indoor and outdoor air coil fins are epoxy coated for extra protection in corrosive environments, e.g. salt laden sea air. Fan motor bearings are sealed for life so as not to incur regular maintenance. Coil protection guards protect against hail, accidental damage or vandalism

Easy Access

These packaged outdoor units are typically installed on a rooftop, where maintenance access is relatively easy during operating hours.

Low Maintenance.

Commissioning and maintenance costs are reduced through use of a fan that requires no pulley and belt adjustments or changes like traditional fans.

Soft Starting

Inverter compressor and EC motors are soft starting therefore have none of the problems associated with high in-rush current.

Control Option

Commissioned air flow can be maintained through use of a differential pressure transducer and controller (supplied by others) to compensate for varying duct static pressures caused by dirty filters or modulating dampers. Commissioning is also made easier. The EC plug motor is controlled variably by a 0–10 volt DC signal supplied by, or via, the unit's UC8 Controller. The compressor to be controlled variably by a 0–10 volt DC signal that can be supplied either by a BMS system, a sophisticated controller or temperzone's optional TZT-100 Controller. This unit's UC8 controller is BMS compatible with multi-unit control possible – either via digital and analogue signals or via Modbus/RTU. BACnet/IP is also an option.

Extended Capability

Inverters are particularly suitable for applications requiring full or high proportions of fresh air, VAV, close control. Supply air temperature control is also possible using BMS or other controls. Refer to Temperzone for capacity range variation options.

Self Diagnostics

The OPA's Unit Controller (UC8) has a 7 segment LED display to indicate faults and running conditions. Many operating status conditions can be determined, without gauges, simply by using this display. A common fault indicator is included for interface to external systems.

OPA 296 Eco Ultra



SAFETY FEATURES

- 1. HP and loss of refrigerant protection
- Anti rapid cycle timer and internal overload for compressor protection
- 3. Circuit breaker protected control circuits
- 4. Automatic de-ice cycle provides de-ice control during heating cycle under low ambient conditions
- 5. Frost protection on cooling cycle
- 6. Sensor fault indication
- 7. Crankcase heater prevents liquid refrigerant condensing in the compressors during the "off" cycle
- 8. Compressor minimum run time to ensure oil return
- 9. 24V control circuit

REFRIGERATION SYSTEM

The high efficiency inverter scroll type compressor is hermetically sealed quiet running and supported on rubber mounts to minimize vibration

Factory charged with HFC-410A (R410A) refrigerant. Electronic expansion devices are used for precise control of the flow of refrigerant over a wide range of conditions.

WIRING

The electrical supply required is 3 phase 400V ac 50Hz with neutral $\&\, \text{earth}$

The compressor crankcase heater requires a 24hr power supply

The unit's control panel is fully wired ready to accept the main power supply. Each system conforms with emission standards EN 55014-1, EN 60335-1 and EN 60335-2-40.

ECONOMISER OPTION

(Controls by others)

If the outdoor air heat content or wet bulb temperature (dry bulb not recommended) is below that of the return air, the fresh air damper opens and the return air damper closes to provide the first stage of cooling. Operating costs are reduced as free cooling is obtained. (Note: A spill air facility in the building may be necessary for when the return air damper is closed.) Fresh air dampers close to a minimum setting and return air dampers open before normal compressor operation resumes.

Temperzone offers a factory fitted Economiser control package, if required.

CONFIGURATIONS

- 1. Horizontal supply & return air versions
- 2. Downward supply & return air versions
- 3. Opposite hand versions of the above.

OPTIONAL EQUIPMENT

- 1. TZT-100 room temperature controller.
- 2. Filters (G4) rated to AS1324.1.2001 disposable or washable.
- 3. Factory fitted economiser -includes dampers, fresh air cowl.
- 4. Electronic control systems (available by arrangement) for temperature and economy cycle.
- 5. Factory fitted adjustable fresh air damper and cowl.
- 6. High static condenser fans for situations where there is external resistance from ducting the outside air, eg plant rooms.
- 7. Interface to BACnet/IP networks.

Performance Data



COOLING CAPACITY (KW)

Total = Total Capacity (kW).

Sens. = Sensible Capacity (kW).

E.A.T. = Entering Air Temperature .

= Nominal Capacity (kW).

Note: Capacities are **gross** and do not include allowance for fan motor heat loss. For fan motor heat loss refer to fan curves.

See below for Indoor Air Flow Correction factors

Indoor Coi

Indoor Fan E.A.T.

Outdoor Coil Entering Air Temperature °C D.B.

Model	Air Flow D	D.B.	W.B.	2	:3	2	.7	3	31	3	5	3	9	4	-3
Model	l/s	°C	°C	Total	Sens.										
		21	15	31.4	24.0	31.0	24.0	30.0	23.5	28.7	22.7	26.8	21.5	24.4	19.8
000 000	1700	23	17	33.0	23.5	32.6	23.5	31.8	23.1	30.3	22.3	28.5	21.2	26.1	19.6
OPA 296	1700	27	19	34.7	27.0	34.3	26.9	33.4	26.5	31.8	25.7	30.2	24.4	27.7	22.8
		31	21	36.4	31.8	36.0	31.8	35.1	31.4	33.7	30.4	31.8	29.1	29.5	27.3

INDOOR AIR FLOW CORRECTION FACTORS @ NOMINAL CONDITIONS

Indoor Air Flow (%)

	-20%	-10%	Rated	+10%
Total Capacity	0.95	0.975	1.0	1.025
Sensible Capacity	0.89	0.950	1.0	1.050

HEATING CAPACITY (KW)

G = Gross Heating Capacity kW, based on nominal air flow.

N = Net Heating Capacity kW allowing for average defrost.

= Nominal Capacity (kW).

Indoor Entering Air Temp. °C

Outdoor coil entering air temperature °C D.B.

Model	D.B.	-	5	-	3	-	1		1	3	3	Ę	5	7	7	S	9
Model	υ.в.	G	N	G	N	G	N	G	N	G	N	G	N	G	N	G	N
	15	20.6	19.5	21.8	19.2	23.0	19.5	24.2	20.7	25.4	23.2	26.5	26.5	27.7	27.7	28.9	28.9
OPA 296	20	20.3	19.2	21.5	19.0	22.7	19.3	23.9	20.5	25.1	22.9	26.2	26.2	27.4	27.4	28.6	28.6
	25	19.7	18.7	20.9	18.5	22.0	18.8	23.2	19.9	24.4	22.4	25.6	25.6	26.8	26.8	27.9	27.9



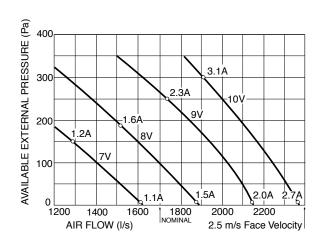
Performance Data



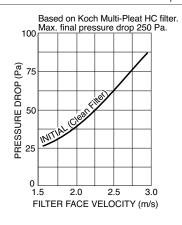
AIR HANDLING

Note: Airflows are for a dry coil. Reduce airflow by 5% in high moisture removal conditions. In a free blow or low resistance application, beware of exceeding indoor fan motor's full load amp limit (refer back page). Air flows given are for units installed without filters.

OPA 296



Optional Filters - Pressure Drop



Performance Data



SOUND LEVELS

Sound Power Levels (SWL) - Radiated

Measured in decibels re 1 picowatt, at nominal airflow.

OCTAVE BAND FREQUENCY Hz

	OUTDOOR		125	250	500	1K	2K	4K
Model	FAN SPEED	SWL dB(A)	SOUND POWER LEVELS (SWL) dB					
OPA 296	HIGH	81	82	79	79	76	71	64

Sound Pressure Levels (SPL)

Measured in decibels re 20 μ Pa, at nominal airflow.

OCTAVE BAND FREQUENCY Hz

	OUTDOOR		125	250	500	1K	2K	4K
Model	FAN SPEED	SPL dB(A) @ 3m	SOUND PRESSURE LEVELS (SPL) dB					
OPA 296	HIGH	65	66	63	63	60	55	48

Sound Power Levels (SWL) - Supply Air Outlet

Test Conditions: BS 848.2:2004.

Direct method of measurement (reverberant room).

 $\label{thm:mass} In stall at ion Type A \ (free in let and outlet). \\ Measured in decibels re 1 picowatt.$

OCTAVE BAND FREQUENCY Hz

	INDOOR		125	250	500	1K	2K	4K
Model	FAN SPEED	SWL dB(A)		SOU	ND POWER L	EVELS (SW	L) dB	
ODA 200	9V	81	73	86	79	73	72	67
OPA 296	6V	68	73	66	67	61	59	53



Dimensions (mm)



FIG. 1 OPA 296RKTF01-P: HORIZONTAL SUPPLY & RETURN AIR

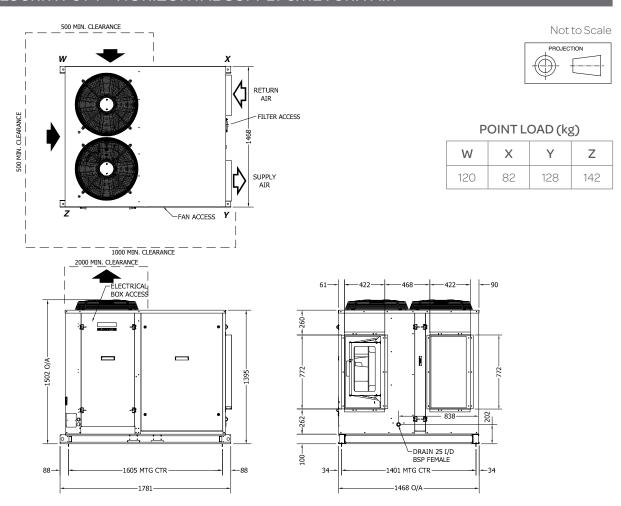
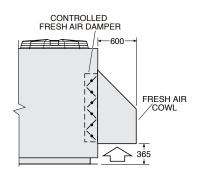
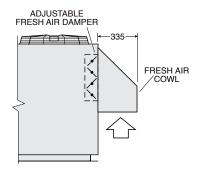


FIG. 3 ECONOMISER & FRESH AIR DAMPER OPTIONS

Economiser Fresh Air Cowl



Fresh Air Cowl



Note: The manufacturer reserves the right to make changes in specifications at any time without notice or obligation. Certified data is available on request.



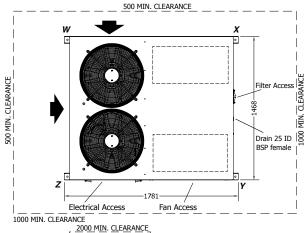
Dimensions (mm)

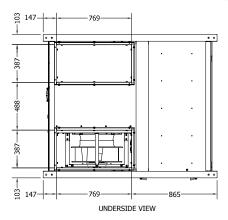


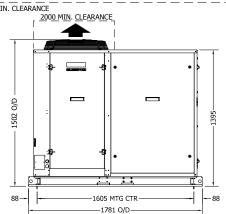
FIG. 2 OPA 296RKTF23-P: DOWNWARD SUPPLY & RETURN AIR

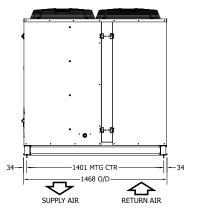
Not to Scale











POINT LOAD (kg)

W	X	Υ	Z
75	60	153	191

Note: The manufacturer reserves the right to make changes in specifications at any time without notice or obligation. Certified data is available on request.



Specifications



Eco Ultra Model	OPA 296RKTF-P
System	
Nominal Cooling Capacity *1 kW	31.8 (17.6 ~ 33.6)
Net Cooling Capacity (MEPS) *1 kW	30.9
EER / AEER (cooling)	3.14/3.12
Heating Capacity *2 kW	27.4 (14.0 ~ 28.9)
COP/ACOP (heating)	3.28/3.26
Unit Controller	UC8
Refrigerant	R410A
Nominal Air Flow at rating conditions I/s	1700
Power Source	3 phase 400 V a.c. 50 Hz
Compressor Type	DC Inverter
Indoor air fan type	backward curved, plug
Indoor air fan motor	EC
Indoor Fan (3ph.) max. current A/ph.	3.1
Running amps	17.3 / 15.7 / 19.2
Max. Running amps	19.0 / 17.4 / 20.9
Finish	grey polyester powder coat
Weight kg	_
Net Weight	510
Shipping Weight (approx.)	538

Notes:

- *1 Nominal Cooling Capacity at AS/NZS 3823 conditions:
 - Indoor Entering Air Temp. 27°C D.B., 19°C W.B.;
 - Outdoor Entering Air Temp. 35°C D.B.

Subtract indoor fan power to calculate Net Capacity.

Range is adjustable – refer to temperzone.

- *2 Heating Capacity at AS/NZS 3823 conditions:
 - Indoor Entering Air Temp. 21°C D.B.;
 - Outdoor Entering Air Temp. 7°C D.B., 6°C W.B.

Range is adjustable – refer to temperzone.

*3 Supply air flow at Nominal Cooling Capacity conditions stated above.





www.temperzone.biz

AUCKLAND

Head Office

38 Tidal Rd, Mangere, N.Z. Private Bag 93303, Otahuhu, NEW ZEALAND.

Email sales@temperzone.co.nz

Phone (09) 279 5250 Fax (09) 275 5637

WELLINGTON

Phone (04) 569 3262 Fax (04) 566 6249

CHRISTCHURCH

Phone (03) 379 3216 Fax (03) 379 5956

SYDNEY

Head Office

14 Carnegie Place, Blacktown, NSW 2148 PO Box 8064, Seven Hills West, NSW 2147, AUSTRALIA.

Email sales@temperzone.com.au

Phone (02) 8822 - 5700 **Fax** (02) 8822 - 5711

ADELAIDE

Phone (08) 8115 - 2111 Fax (08) 8115 - 2118

MELBOURNE

Phone (03) 8769 - 7600 **Fax** (03) 8769 - 7601

BRISBANE

Phone (07) 3308 - 8333 Fax (07) 3308 - 8330

PERTH

Phone (08) 6399 - 5900 **Fax** (08) 6399 - 5932

NEWCASTLE

Phone (02) 4962 - 1155 **Fax** (02) 4961 - 5101

TOWNSVILLE

Phone (07) 4774 - 3506 Fax (07) 4774 - 3001

LAUNCESTON

Phone (03) 6331 - 4209 **Fax** (03) 6333 - 0224

JAKARTA

Phone +62 (21) 2963 4983 Fax +62 (21) 2963 4984

SINGAPORE

Phone +65 6733 4292 Fax +65 6235 7180

SHANGHAI

Phone +86 (21) 5648 2078



Available from