



AIR COOLED

# Econex Pro Packaged Units









# A New Level of Innovation in Humidity Control

# **OPA 820**10kW ~ 97kW 11.2kW ~ 88.3kW

OPA 970

🛑 13kW ~ 110kW 🌑 16kW ~ 102kW

**OPA 1410 12.9kW ~ 181kW** 11.8kW ~ 189kW

**OPA 1710 14.1kW ~ 214.4kW 14.6kW ~ 205.8kW** 

> **OPA 2110 1**5kW ~ 244kW **2**7kW ~ 239kW

> > Heating Capacity
> > Cooling Capacity



# A New Level of Innovation in Humidity Control

**Econex Pro** intuitively controls the space temperature and humidity whilst maintaining optimum efficiency.

High-Tech Game Changer Able to operate with or without external intervention, **Econex Pro's** in-built Adaptive software reacts to its environmental surroundings, and changes its operation to continuously generate desired comfort outcomes. Put simply, it understands consumers' needs and reacts to prevailing conditions in order to meet them. And because it has the ability to follow patterns, **Econex Pro** can even choose setting options that correspond to certain weather-heat load combinations.

**Designed to Impress** 

Designed exclusively using Temperzone's in-house R&D expertise, **Econex** represents a cutting-edge technology that strives to change the way sustainable air conditioning solutions are delivered.

**Econex Pro** have wide capacity ranges to easily and efficiently react to changing building heat loads as required. This makes for ideal use in a wide range of temperature and humidity-sensitive environments.





Shopping Centres

Schools and Universities









### Features



Intelligent Unit Controller Provides several modes of operation including comfort and dehumidification. Turn Key / Stand Alone control



EC Plug Fans EC plug fans that precisely adjust airflow to change in static pressure



Corrosion Resistant Design Marine grade surface protection and epoxy coated coil protection



Wide Temperature Operating Range From -10°C to +50°C ambient



Low GWP Refrigerant R32 refrigerant has a significantly lower GWP than R410A



Inverter Compressors Inverter compressors for wide capacity range and superior part load performance



Reheat Coil Option\* Integrated hot gas bypass reheat coil



Louvred Guards Aesthetic guards protect the coil from damage

BMS BACnet via TC/IP and Modbus over RS-485 or TC/IP available as standard



Variable Speed Fans EC condenser fans provide greater efficiency and system control



Dual EEV Systems Dual EEV offers optimum control of superheat for outstanding comfort and humidity control



Humidity Intelligence Automatically selects operation modes to maintain comfort conditions



\* 1410 to 2110 only

# CCONEX nex gen R32 inverter



Econex Pro Packaged units (80.2kW - 207kW)






# Lower Global Warming Potential Air Conditioning

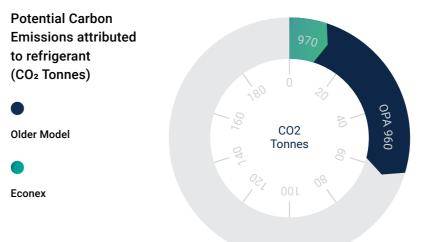
### Lower global warming potential

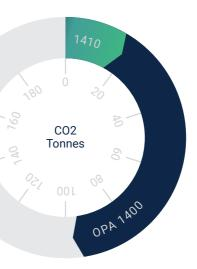
With a smaller refrigerant charge and a GWP of 675\*, OPA Econex R32 refrigerant units result in a 78 - 81% reduction in overall GWP per kW of cooling or heating when compared to R410A systems (GWP 2088\*).

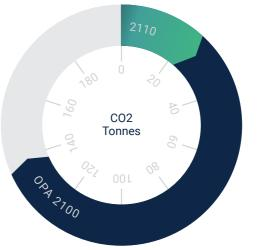
Reducing future costs As higher GWP refrigerants face increasing cost due to emissions tax levies the specification of R32 systems will represent a significant reduction in the future costs associated with owning and maintaining these systems.



\*AR4 Standard







Reduced 78% CO<sub>2</sub> Tonnes

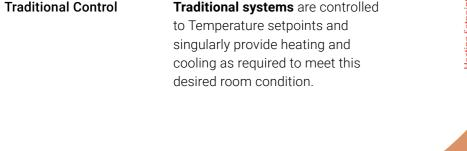


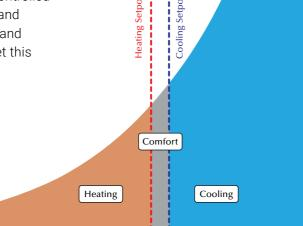
Reduced 81% CO2 Tonnes

### Superior Comfort Control

Quick And Easy Set-Up Pre-set optimisation allows for quick and easy set-up of OPA **Econex Pro** systems. Pre-programmed advanced control logic ensures the most effective and efficient operation out of the box.

Econex Pro Design Philosophy **Econex Pro** sets itself apart by redefining system control with intuitive selfadjusting comfort modes. Basic heating and cooling control do not address apparent comfort levels within the space and unlike the **Econex Pro** are ineffective in minimising energy use.

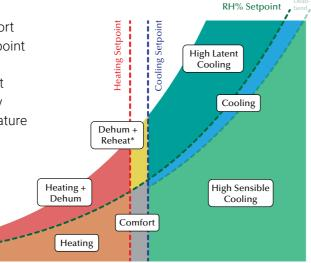




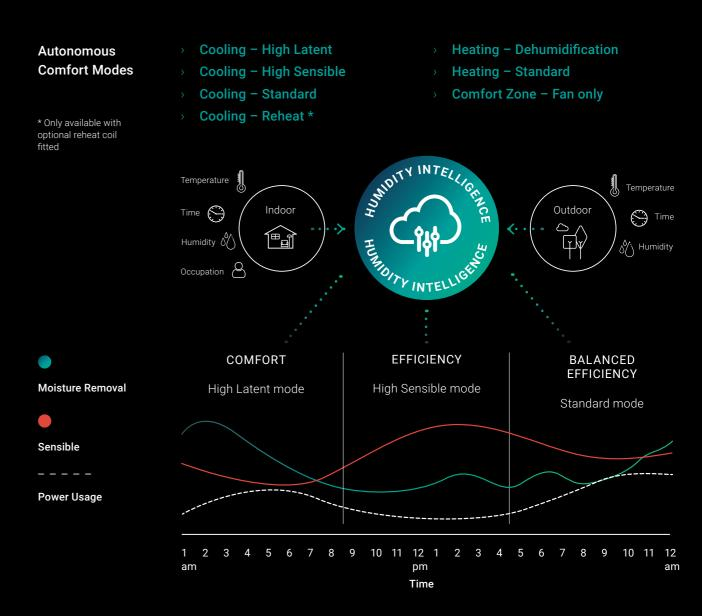
Econex Pro Control

**Econex Pro** 7 modes of comfort are designed around the dewpoint levels across a psychrometric chart and are tailored to target precise comfort needs by only removing moisture or temperature within the comfort level limit.

\*Dehum + Reheat only available with optional reheat coil.



**Econex Pro** considers indoor and outdoor humidity levels and makes its own decisions by operating in different modes to satisfy setpoint conditions.



The system automatically switches between modes as required. For example in hotter wetter months 'Cooling – Reheat' mode may operate from midnight until midday. As ambient conditions change and heat infiltrates the space the sensible heat load increases, during this period the system may transition to 'Cooling – High Latent' mode. In the afternoon when ambient conditions are at peak sensible heat load the system may initiate a change to 'Cooling - Standard' mode. The system modes continuously change based on environmental conditions thus maximising comfort and minimising energy consumption.

# Seasonal Energy Efficiency

**OPA Econex Pro**, with multiple independent refrigeration circuits featuring inverter compressors and EC plug fans, operates to maximise part-load efficiency.

Absolute Autonomous Control	<b>OPA Econex Pro</b> provides accurate temperature and humidity control under any conditions through the precise control of evaporating and supply air temperatur. Utilising mulitple independent inverter compressor refrigeration circuits and advanced control logic enables <b>OPA Econex Pro</b> to continuously adjust it's operation across the spectrum of space heating, cooling and dehumidification requirements while maintaining optimum efficiency.				
OPA 2110 Inverter	5.32				
OPA 2000 Fixed		3.38			
	Total Cooling Seasonal Performance Factor (Commercial Cold Zone)				

Extreme weather operation

Designed for the harshest conditions, these **OPA Econex Pro** units are designed to operate in ambient temperatures from -10°C to 50°C to ensure you're always comfortable, whatever the weather.



Inverter Compressors

\* OPA 1410

Offering the ability to operate with extremely wide cooling and heating capacity ranges substantially reducing energy input at part load operation.

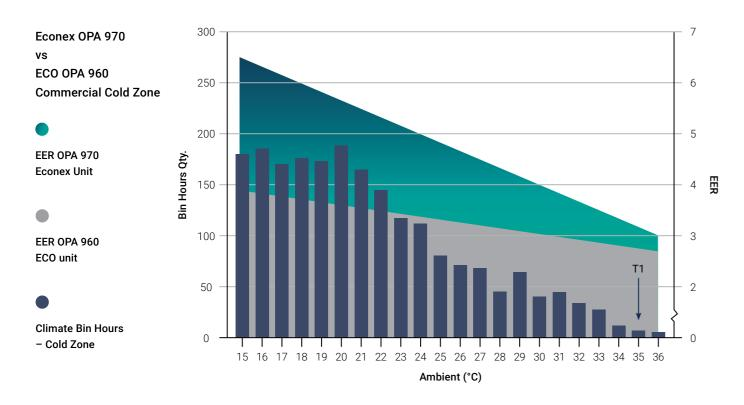
- > Soft starting, using much less power at start up.
- > Matching capacity to load avoids temperature fluctuation and reduces energy input power.



- > 16:1 turn down ratio\* saves energy
- Reduced amount of start/stop for long life operation.

# Seasonal Energy Efficiency (SEER)

Superior seasonal performance with Econex Pro Inverter technology.



OPA 970 Econex Pro - Inverter Compressors, EC Plug and EC Condenser Fans OPA 960 ECO - Digital Compressors, EC Plug and 3 Speed Condenser Fans

Seasonal energy efficiency requires testing of units at "part load", as well as traditional T1 & H1 conditions. Data is then mapped against the bin operating hours for the corresponding temperate zone to determine seasonal energy performance.

- > Units operate the majority of the time at part load.
- > Inverter compressors are more efficient at part load.

MEPS EER condition (T1) is a single point where units rarely operate. SEER goes a step further to estimate real use, overlaying the "bin hours" shows actual efficiency is better for the Econex unit.

The OPA 970 Econex Pro unit experiences a much greater increase in efficiency (EER) than the OPA 960 ECO unit as the ambient reduces.

### **Total Cooling Seasonal Performance Factor**

The OPA 970 Econex Pro unit, when compared to the OPA 960 ECO unit, has considerably higher seasonal energy efficiency factors.

OPA 960 ECO

**OPA 970 Econex Pro** 



### **Energy Consumption -**Annual Cooling MWh

**MEPS** Seasonal performance energy consumption for the OPA 970 Econex Pro shows considerable energy savings (kWh) compared with the OPA 960 ECO.

OPA 960 ECO

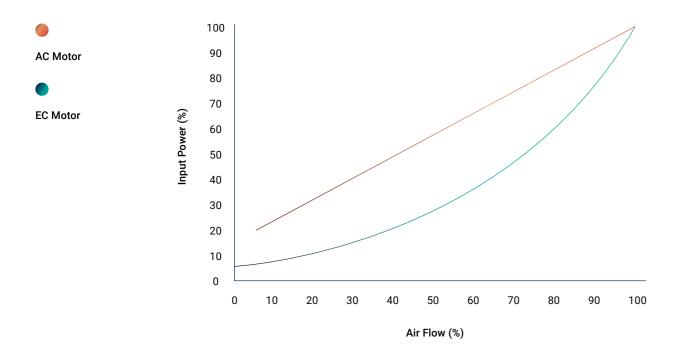
OPA 970 Econex Pro



## Energy Saving Technology

Intelligent system control technology offers leading energy efficiency with precision control of the air conditioners refrigeration system.


EC Fan Technology Our high-efficiency EC fan motors are up to 50% more energy efficient than Belt drive or AC motor alternatives and enable quiet operation with slow ramp-up and no sudden noise changes.



EC Condenser Fans

EC fans contribute to increasing the overall efficiency of an application. Keeping the refrigerant pressure constant (rather than having it rise and fall as fans switch on and off) has been found to reduce compressor loads. It also optimises efficiency keeping the compressor comfortably within it's operating envelope.

- > Programmable for exact airflow
- > High static pressure
- > Enables variable airflow operation
- > Longer motor life resulting from lower running temperatures
- > Lower maintenance and commissioning costs
- > Slow ramp up for quiet operation
- > Longer bearing life due to soft start



#### **EC Plug Fans**

When it comes to controlling the fans accurately and efficiently, the unit's integrated electronics continuously monitors the static pressure and adjusts the speed accordingly. Fan speed can also be controlled via external signals via input or modbus. The fan speed and voltage can be read from the units internal controller for simple reference.

- > High static pressure
- floating head pressure control
- > Quiet operation mode



> Up to 50% more efficient than AC fan technology

> Minimised power consumption under optimised

# Reliability & Durability

**Econex Pro** units are designed to be highly durable and suited to the harshest environmental conditions.

(1)Highly corrosion resistant epoxy coated coils to suit

harsh climate conditions

Louvre Guards for added protection against severe weather, UV damage to coils & accidental contact

7

(4)

Sloped outdoor section allows water from rain and de-ice to be drained from the unit



(5)

Marine grade pretreatment and polyester powder coated galvanised steel, inside and out

SKT coated screws provide a higher corrosion resistance than 316 stainless steel

### 8 Outdoor section Drain tundishes with spigots for PVC pipe connections for

remote drainage

draintray with brass hex socket removal connection

Deep and wide Indoor coil

3

6 Isolated compressor and

electrical compartment for less noise and weatherproofing EEV

Accurator


### 9 Easy access hinged

doors with door stays for all maintenance service areas



# Electronic Expansion Valves (EEV)

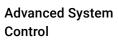
Electronic Expansion Valves (EEV's) optimise refrigeration systems ensuring the evaporator coil is fully utilised at all times which leads to increased energy savings. In addition, the discharge pressures can be lowered based on ambient conditions by simply increasing the speed of the EC condenser fans leading to even higher savings.



# **Incorporated Adaptive** Technology

With pre-programmed optimisation and in-built controller display, **Econex Pro** is designed for quick and easy set-up.

Advanced Controller



11111

ensures that Econex Pro is flexible, versatile and extremely user-friendly. Full Unit Operation: Fully integrated controls that control every function of the unit.

Incorporated Adaptive technology

- > Inputs configurable for the majority of commercially available sensors. Room sensor supplied loose.
- > Return and supply air sensors factory fitted.
- > Outdoor air sensor option, for control of economiser actuators.
- > All fans and compressors have motor information available via Modbus communications and on unit display.
- Ability to turn the supply fans off when there is no capacity demand.
- Refrigeration systems information available via display and optionally via BACnet and Modbus communications.
- > Mixed air sensor input available or theoretically calculated.
- Indoor fan can be controlled to a constant speed or to a constant airflow using built in airflow measurement.

- Set back the room temperature during unoccupied periods to maintain space temperature to a wider range.
- Reduce the indoor fan speed during unoccupied times minimising energy use.
- Daily scheduled times for the unit's on/off operation can be programmed. \*Daily scheduling can set up 4 events per day 7 days plus holidays.
- Individual time clock available to turn on night mode or unoccupied mode removing the need for external intervention. Independent of the 24/7 time clock.
- Control of outdoor air and return > air dampers using enthalpy based algorithm. \*Optional accessory.
- > Night Mode, reduce noise levels when mode activated.





Intelligent Humidity Control Automatic system mode operation



System Management Oil and refrigerant management system



**BMS Connectivity** Modbus or BacNet TCP/IP



Service Interface Screen Service Interface Screen with data log features and Alarms

Airflow



Power Monitoring Power monitoring of individual compressors and fans



Adaptive Compressor Control Compressor efficiency control



**RH & Temperature** Measurement And Control Tempering control during cooling & dehumidification



Sensor Inputs Configurable for most commercial sensors



Programmable 7 Day Programmable Time - Clock - Night mode



Protection Multi level control & password protection. Mfg./Service/User

Adjustable Indoor Fan Airflow Set-point

Quick Start Quick start-up user settings

## **Configurable Options**

Econex Pro has configurable mechanical and control options for convenient inclusion in your project and application.

Economy Dampers



The advanced controller included as standard in the Econex Pro Series has a built-in function to control economiser dampers (external or factory fitted). A temperature and humidity sensor are fitted in both the return air spigot and the outdoor air inlet. Based on the measurements and current space conditions the controller decides which source to use to minimise power use. Control can be configured to either enthalpy (strongly recommended) or temperature.

Spill Air\*

\* OPA 1410 to 2110 only



A spill air control option is available and a built-in factory fitted option is available.

The built-in spill air option is only available as a bottom return air handling configuration. Supply air configurations are not affected and can be positioned to suit site requirements.

Used for applications where outside air is introduced into a closed environment that has minimal outside air migration. The spill air control modulates relief pressure in the A/C's return air chamber to prevent over pressurisation of the conditioned space.

The spill air damper is controlled to be opened proportionally to the fresh air inlet damper.

CO<sub>2</sub> Sensing



CO<sub>2</sub> sensing is available as an option and the unit will open dampers to allow the flow of more outdoor air to create higher quality indoor air conditions when the ppm drop below a pre-set level. The unit has a prioritisation system to determine when to open or close the outdoor air and spill air dampers based on the outdoor and space conditions.

After Hours

Reheat






The Econex Pro Series has the option of in-built reheat coils for humidity control. This advanced reheat control is a fully integrated reheat system utilising a DX reheat coil and bi-polar modular reheat valves to provide artificial sensible heat, boosting moisture removal rates while maintaining high labels of comfort.

Modular Reheat Valve



Heat Reclaim Coil



There are many applications where waste heat can be used to provide first stage heating for the conditioned space. An example of this is heat reclaim from the refrigeration racks in a supermarket. Instead of rejecting heat through an air-cooled heat exchanger the waste heat can be used with a water heat reclaim system provided by the HVAC contractor but integrated into our Econex Pro system.

The **Econex Pro** Series has the option of controlling a modulating water valve to provide capacity control for a water-based heat reclaim coil where the heat is provided from an external source i.e. refrigeration rack. The water-based heat reclaim coil and valve are not factory fitted and should be located in the supply air stream external to the unit.

The **Econex Pro** Series offers plug and play compatibility with an aftermarket after hours pushbutton. Wire up a standard 3rd party button directly to the advanced controller in the unit to provide after-hours operation for a pre-configured time period.

A fully modulating reheat valve with 6,386 steps that self-calibrates combined with a supply air sensor allows for precise control over the delivered air when optional reheat coil is supplied

# Flexible Handing Options

Flexible handing configurations available to suit the application.


Standard OPA 970, 1410 and 2110 units are supplied with left hand supply air (when facing the spigots). Alternative configurations for supply air and return air openings are shown in the below tables.

**Right Hand** Configuration (Opposite Hand)

#### Return Air - Without Economiser Тор Front Down Side Тор • • • • Supply Air Front • • • • Down • . • . Side • • • •

All options are available in standard or opposite hand configuration

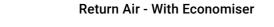
Left Hand Configuration (Standard Hand)

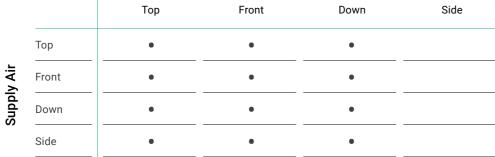


### Configuration With Economiser

Configuration

Without Economiser





All options are available in standard or opposite hand configuration

**Optional parts** 

> Filters - rated EU4/G4 disp

- > Economy dampers
- > Economy cycle control
- Supply and return air handings >
- > Economy cycle control enthalpy

oosa	b	е

- > Reheat coil
- > Outdoor air sensor
- > Temperature and humidity sensors
- > CO<sub>2</sub> Sensor
- > Averaging sensor module

# Econex Pro Range Technical Specifications

Model	OPA 820 PRO	OPA 970 PRO	UPA 1410 PRO	OPA 1710 PRO	-OPA 2110 PRO	Model	
Total (Gross) Capacity kW*						System	
Cooling	11.2 ~ 88.3	16 ~ 102	11.8 ~ 189	14.6 ~ 205.8	27 ~ 239	Co	n
Heating	10.0 ~ 97.0	13 ~ 110	12.9 ~ 181	14.1 ~ 214.4	15 ~ 244	Nu	n
						Rei	fr
Net (Rated) Capacity kW*						Am	ht
Cooling / Heating	80.2 / 81.4	91.0 / 95.8	146 / 145	177.9 / 184.1	207 / 203		
						Fans	
Energy Efficiency*						Inc	lc
EER / AEER *	3.15 / 3.14	3.04 / 3.03	3.24 / 3.22	3.07 / 3.06	3.07 / 3.06	<u>Ou</u>	t
COP / ACOP *	3.24 / 3.22	3.34/3.33	3.35/3.34	3.25 / 3.24	3.54 / 3.53		
TCSPF (cold/mixed/hot)	1 5.18 / 4.67 / 4.51	4.53 / 4.14 / 4.04	4.78 / 4.33 / 4.21	5.38 / 4.80 / 4.60	5.32 / 4.81 / 4.49	Airflow (l	/9
HSPF (cold/mixed/hot)	2.84 / 3.00 / 3.06	2.67 / 2.71 / 2.74	3.71 / 3.97 / 4.16	3.12 / 3.37 / 3.52	3.15 / 3.36 / 3.47	No	n
Power						Overall Di	in
Power Supply			3 ph. 400V ad	c 50Hz + N + E		Ler	ŋ
Run Amps / Phase (A/ph)		46 / 41 / 47 A	69 / 67 / 74 A	94 / 81 / 91	108 / 101 / 111 A	Wie	di
Max Running Amps (Total System)		 74 / 74 / 77 A	116 / 111 / 121 A	132 / 123 / 132	158 / 153 / 159 A	Hei	įĈ
Unit Controllers						Weight (k	c

Master Controller	1	c.pCO
Slave Controller	UC8 (x2)	UC8 (x4)

del	OPA 820 PRO	OPA 9
tem		
Compressors	2 x Inverter Scroll	
Number of Refrigeration Circuits	2	
Refrigerant		
Ambient Operating Range (°C)		
s		

310						
	Compressors	2 x Inverter Scrol	I	4 x Inverter S	croll	
	Number of Refrigeration Circuits	2		4		
	Refrigerant			R32		
	Ambient Operating Range (°C)		С	cooling -10 to 50 / H	eating -10 to 25	
ns						
	Indoor	EC Motor Plug (x2	2)	EC Motor Plu	g (x4)	
	Outdoor	EC Motor Axial (x	2)	EC Motor Axi	al (x4)	
flo	w (l/s)					
	Nominal**	4,300	4,700	8,100	8,200	11,000
era	all Dimensions (mm)					
	Length	2898	2898	4500	4500	5000
	Width	2151	2151	2325	2305	2300
	Height	2258	2258	2348	2650	2648
eigl	ht (kg)					
	Net	1270	1270	2064	2263	2577

5111						
Compressors	2 x Inverter Scroll		4 x Inverter Scroll			
Number of Refrigeration Circuits	2		4			
Refrigerant			R32			
Ambient Operating Range (°C)		Cooling	g -10 to 50 / Heating	-10 to 25		
Indoor	EC Motor Plug (x2)		EC Motor Plug (x4)			
Outdoor	EC Motor Axial (x2)		EC Motor Axial (x4)			
ow (I/s)						
Nominal**	4,300	4,700	8,100	8,200	11,000	
all Dimensions (mm)						
Length	2898	2898	4500	4500	5000	
Width	2151	2151	2325	2305	2300	
Height	2258	2258	2348	2650	2648	
ht (kg)						
Net	1270	1270	2064	2263	2577	

Compressors	2 x Inverter Scroll		4 x Inverter Scroll			
Number of Refrigeration Circuits	2		4			
Refrigerant			R32			
Ambient Operating Range (°C)		Cooling	g -10 to 50 / Heating	-10 to 25		
S						
Indoor	EC Motor Plug (x2)		EC Motor Plug (x4)			
Outdoor	EC Motor Axial (x2)	)	EC Motor Axial (x4)			
	1					
low (l/s)						
Nominal**	4,300	4,700	8,100	8,200	11,000	
rall Dimensions (mm)						
Length	2898	2898	4500	4500	5000	
Width	2151	2151	2325	2305	2300	
Height	2258	2258	2348	2650	2648	
ght (kg)						
Net	1270	1270	2064	2263	2577	

Net	1270	1270

\*\* Supply Airflow at Nominal Conditions

\*\*\* Units comply with MEPS & or the requirements on the NCC



70 PRO 🛛 🔵	OPA 1410 PRO	OPA 1710 PRO	OPA 2110 PRO





#### temperzone.com



#### Australia

nswsales@temperzone.com sasales@temperzone.com qldsales@temperzone.com vicsales@temperzone.com

#### New Zealand

nzsales@temperzone.com

#### Singapore

sales@temperzone.com.sg

The specifications of this catalogue may change without prior notice to allow Temperzone to incorporate the latest innovations for its customers. The information contained in the catalogue is merely informative. Temperzone declines any responsibility in the broadest sense, for damage direct or indirect, arising from the use and / or interpretation of the recommendations in this catalogue.

#### Australia

02 - 8822 5700
08 - 8115 2111
07 - 3308 8333
03 - 8769 7600

#### Distributors

lewcastle	02 - 4962 1155
Perth	08 - 6399 5900
aunceston	03 - 6331 4209

#### New Zealand

Auckland	09 - 279 5250
Hamilton	07 - 839 2705
Wellington	04 - 569 3262
Christchurch	03 - 379 3216

#### Asia

Singapore	65 -	6733	4292
Shanghai	21 -	5648	2078

